This report is intended for georgios.maniotis@rbinternational.

Equity Update Baader Bank: Business growth enriched by revenues diversification



March 29, 2023 9:52 CEST

Equity Update: Baader Bank

1

3

3

Recommendation, Target Price

2022 showed new reality in trading income but surprising boost from other sources

Key financial data 2

Cooperation start with Smartbroker to boost the client

Fine-tuning our mid-term earnings outlook until 2025

Earnings trends confirmed at peers as well

Valuation

Disclaimer **7**

Analyst 12

Recommendation: W Buy

Target price: €4.50 12 - months horizon

Current share price: €3.69
* price as of 28/03/2023, 11:59 CEST

Sector: Financials

113.4 354.9 4228.86 9956,4 3129,098 22.64 232.5 55,7 0.66 23.44.66 238.8 388.9 285 543.7 23.1 134.8 22.0 3453.978 1769.7 199.7 0.985 23.6 54.0545 12 223.9 16,56

We raise the stock to BUY on the expected

positive impulses from the cooperation start

with Smartbroker, revenue diversification

and the share price weakness amid tumbling

universal banks' stocks. We recall that

elevated market volatility could be a tailwind

for market makers.

2022 showed new reality in trading income but surprising boost from other sources

Baader Bank ended the turbulent year with a tiny positive preliminary pre-tax profit of EUR 0.2 mn for Q4 22 and, with a FY 22 amount of EUR 12.2 mn (inflated by the strong Q1 22). The primary factor behind the 79% yoy decline was the gradual slow-down in trading activity since Q2 22, translating into a sharp drop of trading income (-39% yoy), its main revenue source. At the same time, such an adverse trend was partially offset by other segments, especially interest income and wind park (non-core) operations in Croatia. The rate hikes triggered soaring interest income in Q4 22, additionally supported by the volume growth and we expect the momentum to continue into 2023 using Q4 22 as proxy for the upcoming quarters. Sales from the wind park almost doubled yoy in FY 22, driven by outstanding H2 due to high energy demand and skyrocketing prices. While we expect FY 23 to stay elevated we do not reckon that the extraordinary level of FY 22 can be reached. Furthermore, the introduction of intraday loans as well as direct debit payments are noteworthy, which have enriched the product offer opening room to leverage the anticipated expansion of the client base in 2023.

- For FY 23 we assume the trend in revenue diversification to carry forward although at a somewhat lower pace compared to 2022. This is based on (1) continuous moderation of trading activity, which is expected to result in a lower trading result (-7% yoy), (2) the anticipation of a substantial increase in interest income triggered by key rate hikes and Baader Bank's increasing engagement in short-term Lombard lending and intraday loans. We expect a slight decrease in staff costs (lower variable remuneration), whereas administrative costs might still be pressured by elevated inflation and further investments in infrastructure (expansion of customer base). Hence, we take a rather conservative view with sideways CIR development until 2025e with staff costs mirroring trading income evolution. Overall, we have raised our pretax profit estimates to EUR 15.5 mn for FY 23e (from EUR 9.7 mn previously) and look forward to the 2023 guidance on March 31.
- We raise our 12m TP from EUR 4.0 to EUR 4.5 and upgrade the stock from HOLD to BUY.

Jovan SIKIMIC

Analyst Editor +43 1 71707-5601 jovan.sikimic@rbinternational.com

Key financial data

BUY	
Price 28.3.2023	3.7
Price target	4.5
Market cap.	180.1
(tot. shares, in EUR mn)	
Free float	29%
Free float in EUR mn	53.0
Avg. daily turnover	0.02
(12 m) in EUR mn	
Bloomberg	BWB GY
Reuters	BLMG.DE



Income statement (EUR mn)	12/2020	12/2021	12/2022p	12/2023e	12/2024e	12/2025e
Net interest income	-3	-2	7	27	31	33
Net fee & commission	31	13	13	12	12	13
Net trading result	168	185	112	105	113	120
Total operating income	197	196	133	144	157	166
Losses on loans and advances	0	0	0	0	0	0
Administrative expenses	-140	-140	-141	-145	-153	-160
Earnings from ordinary activities	56	57	12	16	18	18
Net profit before minorities	47	47	9	13	14	15
Net profit after minorities	47	47	9	13	14	15
Adjusted net profit	47	47	9	13	14	15
Balance sheet (EUR mn)						
Cash & central bank	489	1,372	1,746	1,922	2,112	2,321
Loans & advances to customers	47	99	109	120	132	145
Securities	92	100	247	263	284	307
Goodwill	9	12	13	14	15	17
Customer deposits	594	1,498	2,052	2,257	2,482	2,731
Debt securities issued	0	0	0	0	0	0
Subordinated capital	0	0	0	0	0	0
Shareholders' equity	120	164	164	172	183	193
Minority interests	1	1	1	1	1	1
Total assets & liabilities	889	1,820	2,376	2,605	2,859	3,137
Market capitalisation	207	303	206	180	180	180
Profitability (%)						
Return on assets	6.2%	3.5%	0.4%	0.5%	0.5%	0.5%
Return on equity adjusted	48.0%	32.9%	5.4%	7.5%	8.0%	7.9%
Ratios (x)						
Loan growth	22.9%	110.0%	10.0%	10.0%	10.0%	10.0%
Deposit growth	33.7%	152.3%	37.0%	10.0%	10.0%	10.0%
Loans/deposits	8.0%	6.6%	5.3%	5.3%	5.3%	5.3%
Tier 1 ratio	14.6%	24.5%	22.1%	22.1%	22.0%	21.9%
Equity/total assets	13.6%	9.0%	7.0%	6.7%	6.4%	6.2%
NII growth	229.3%	-38.3%	-549.0%	275.0%	15.0%	5.0%
Net F&C growth	-3.5%	-58.4%	0.8%	-6.9%	1.8%	2.2%
NIM on total assets	-0.3%	-0.1%	0.3%	1.1%	1.2%	1.1%
Cost income ratio	71.1%	71.1%	106.3%	100.3%	97.7%	96.3%
NPL/customer loans	0.0%	0.0%	0.0%	0.0%	0.0%	0.0%
LLP /customer loans	0.00%	0.00%	0.00%	0.00%	0.00%	0.00%
Per share data (EUR)						
EPS reported	1.01	1.00	0.18	0.26	0.29	0.31
Earnings per share (adj.)	1.01	1.00	0.18	0.26	0.29	0.31
Book value per share	2.61	3.50	3.36	3.53	3.75	3.96
Dividend per share	0.25	0.35	0.05	0.08	0.09	0.09
Payout ratio	24.7%	35.0%	26.5%	30.0%	30.0%	30.0%
Valuation (x)						
PE reported	4.4	6.5	23.4	14.3	12.7	12.1
Adjusted PE ratio	4.4	6.5	23.4	14.3	12.7	12.1
Dividend yield	6%	5%	1%	2%	2%	2%
Price book value	1.7	1.9	1.3	1.0	1.0	0.9
Price/tangible book value	1.9	2.0	1.4	1.1	1.1	1.0
-						

Source: Baader Bank, RBI/Raiffeisen Research estimates



Cooperation start with Smartbroker to boost the client base

A significant deal between Baader Bank and Smartbroker is expected to be finalised in H2 23. Smartbroker offers an online brokerage business which will be revamped in the course of 2023 through the launch of "Smartbroker 2.0", with Baader Bank handling securities account management, transaction processing and related back-end functions. As a result of this cooperation, Baader Bank's securities account volume will be significantly enlarged by around 267k customer accounts (32% of its own base) and a total volume of EUR 9.2 bn (59% of its own base). Nevertheless, moderate client outflows until the cooperation is up and running cannot be ruled out. Smartbroker's customers on average made 18 transactions per account in 2022 (after 29 in 2021), also reflecting declining general activity in the sector. However, as the focus in H2 23 will still be on finalising the integration and launching the product, Smartbroker expects the online brokerage business to show its full potential starting in 2024. Therefore, while regarding 2023 as a transitional year, we have considered the full cooperation to start bearing fruits starting from 2024e.

Changes in mid-term estimates

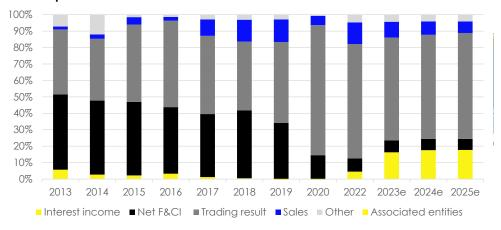
in EUR mn	2022p	2023e new	2024e new	2025e new	2023e old	2024e old
Interest income	7.3	27.4	31.5	33.1	1.8	2.3
Net F&CI	13.0	12.1	12.3	12.6	15.2	25.1
Trading result	112.2	104.9	113.3	120.1	142.9	152.9
Sales	21.3	16.2	14.6	13.1	14.0	15.2
Other	7.4	7.3	7.4	7.6	4.8	4.3
Revenues	161.3	167.8	179.1	186.5	178.7	199.9
Staff costs	-65.0	-63.7	-66.9	-70.2	-77.9	-81.0
Administrative costs	-64.5	-69.0	-73.8	-76.1	-67.0	-72.3
Depreciation / risk costs	-11.3	-12.1	-12.7	-13.3	-14.9	-15.6
Expenses	-140.8	-144.8	-153.4	-159.6	-159.8	-169.0
Allocation to "Fund for general banking risks"	-8.3	-7.5	-8.1	-8.5	-9.3	-10.0
Pre-Tax Profit	12.2	15.5	17.6	18.4	9.7	20.9
EPS (in EUR)	0.21	0.27	0.30	0.32	0.17	0.36
DPS (in EUR)	0.05	0.08	0.09	0.10	0.05	0.11
Cost / Income	80%	79%	79%	78%	81%	77%
Staff costs / trading result	58%	61%	59%	58%	54%	53%
ROE	7%	7%	8%	8%	5%	10%

Source: company data, RBI/Raiffeisen Research estimates

Fine-tuning our mid-term earnings outlook until 2025

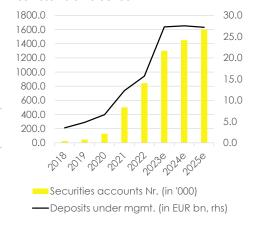
Our baseline scenario for 2024e-2025e assumes a cumulative +46% growth in customer accounts until 2025e excl. Smartbroker (vs. more than a five-hold increase during the period 2020-2022) and declining trading activity (measured per EUR 1 bn in account volume) from ~ EUR 8 mn in 2020 (EUR 20 mn in 2021) to EUR 4.4 mn until the end of 2025e. Both factors combined result in a smooth upward trend for trading income for 2024 and 2025 at +8% yoy and +6% yoy, respectively. We like the diversification path of revenues as Baader Bank's trading income has been heavily exposed to external trading related factors. For the same period, we anticipate a further, though moderating, increase in interest income (15% and 5%, respectively) as well as still elevated wind park sales compared to pre-2022 levels. Given no change in the PFOF regulation our estimates for the NCI line are based on the same principle using the fee expenses formula linked to trading activity and should allow just for a flattish development until 2025e.

Revenue split over time

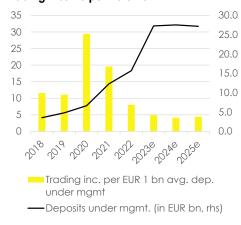


Source: company data, RBI/Raiffeisen Research estimates

Business volume outlook



Trading income per volume

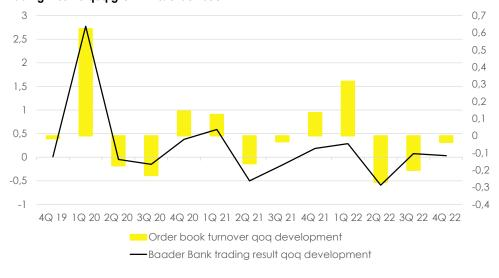


Source: company data, RBI/Raiffeisen Research estimates

Source: company data, RBI/Raiffeisen Research estimates

Since Baader Bank's trading result largely depends on the market development, we think that the order book statistics are a good indicator for Baader Bank's performance. After a relatively weak H2 22, order book turnover saw an increase in the first two months of 2023 (Q1 historically represents the best quarter on the trading activity side). However, comparing the activity in January and February 2023 to their reference periods in the extraordinarily strong last three years, the amount is substantially lower (Jan/Feb 23 average down 29% yoy on Xetra). Looking forward, a boost to market volatility and, consequently, to Baader Bank's trading result could result from the emerging "banking crisis" in March and the associated fluctuations in the equity market, especially in the banking sector. In addition, the crypto market benefited from these events – it represents a segment with which Baader Bank has been involved more closely since 2022; however, the effects on overall market volatility are still to be seen.

Trading income qoq growth vs. order book



Source: Deutsche Börse, company data

Earnings trends confirmed at peers as well

Baader Bank's main peer is the US-based Virtu Financial, which also posted comparable earnings metrics. Trading income saw a yoy decline of 23% yoy in 2022, whereas F&Cl declined by 14% while interest income more than doubled yoy to USD 159 mn, which is a sign that this diversification of revenue streams has been already omnipresent in the sector. Dutch-based Flowtraders managed to present a strong trading performance in FY22 (+20% yoy) on the back of a diversified product range, while German peer Lang & Schwarz, for its part, witnessed a significant decline in the trading result in FY 22 (-61% yoy).

Valuation

Baader Bank has proposed to pay a dividend of EUR 0.05 per share for 2022, with expected payment to be made during Q3 23 (dividend for 2021: EUR 0.35). Baader Bank will publish its FY 22 audited figures on March 31 and will present the new guidance for FY 23. The proposed dividend yields a meagre 1.4%, below the peer group average.

Dividend Discount Gordon Growth model

in EUR	2023e	2024e	2025e	2026e	2027e	2028e	2029e	TV
BVPS	3.6	3.8	4.0	4.3	4.6	5.0	5.5	5.5
EPS growth*	44.8%	13.0%	4.6%	27.6%	22.6%	16.1%	14.8%	4.0%
ROE adj.	7.4%	8.0%	7.9%	9.4%	10.7%	11.5%	12.1%	12.5%
EPS	0.26	0.29	0.31	0.39	0.48	0.55	0.64	0.0
DPS	0.08	0.09	0.10	0.12	0.15	0.17	0.20	0.0
LT risk free rate	2.10%	2.00%	2.00%	2.00%	2.05%	2.10%	2.05%	2.10%
Equity risk premium	6.00%	6.00%	6.00%	6.00%	6.00%	6.00%	6.00%	6.00%
Company beta	1.3	1.3	1.3	1.3	1.3	1.3	1.3	1.3
Cost of equity	9.6%	9.5%	9.5%	9.5%	9.6%	9.6%	9.6%	9.6%
Target P/B								1.5
Terminal value								8.3
DPS	0.08	0.09	0.10	0.12	0.15	0.17	0.20	0
Discounted DPS/TV	0.08	0.09	0.08	0.09	0.10	0.11	0.12	4.39
12m TP	5.12							

Source: RBI/Raiffeisen Research estimates

While the somewhat better mid-term earnings outlook has led to an increase of the 12m TP in our DDGG model, an additional boost came from a higher peer group-based valuation. Using the same valuation methodology based on a DDGG model (70% weighting) and the peer group multiplies (30%) we raise our target price to EUR 4.5 and upgrade our recommendation to BUY from HOLD.

This report is intended for georgios.maniotis@rbinternational.com. Unauthorized distribution of this report is prohibited.

Peer group valuation and DDGG

Valuation model	weight	TP
DDGG	70%	5.1
Dividend yield	10%	1.8
PER	10%	2.5
ROE - BV Regression	10%	4.9
Target price	100%	4.5

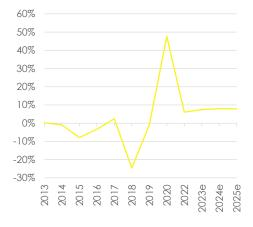
Source: RBI/Raiffeisen Research estimates, Bloomberg

Peer group overview

		P/E		Div.	yield			P/B			ROE	
Company	2023e 2	2024e 2	2025e	2023e	2024e :	2025e 2	2023e 2	024e 2	2025e 2	2023e 2	2024e 2	2025e
Virtu	7.7	6.7	6.2	5.5%	5.5%	5.5%	1.4	1.3	1.1	22%	23%	24%
Cowen Inc	11.9	8.9	5.5	1.3%	1.2%	1.2%	0.9			12%		
Jefferies Fin. Group	10.1	6.8	5.9	4.3%	4.8%	5.4%	0.7	0.6		8%	11%	
Tradeweb Markets Inc	34.5	32.0	29.1	0.5%	0.5%	0.6%	3.1	3.0	2.8	9%	10%	10%
Flow Traders	9.7	7.9	8.1	5.8%	7.6%	6.5%	1.8	1.6	1.5	17%	20%	20%
ABC Arbitrage	12.2	10.9	9.8	6.9%	7.7%	8.7%	2.2	2.1	1.8	18%	19%	21%
Swissquote Group Holding	11.4	10.2	9.1	1.9%	2.2%	2.8%	2.9	2.3	2.0	26%	25%	27%
FlatexDegiro	9.8	7.5	5.9	0.0%	0.0%	0.0%	1.2	1.1	0.9	13%	14%	13%
Median	10.7	8.4	7.2	4.3%	4.8%	5.4%	1.6	1.5	1.3	15%	17%	17%
Baader Bank	14.1	12.5	12.0	2.2%	2.5%	2.5%	1.0	1.0	0.9	8%	9%	11%

Source: company data, Bloomberg

ROE over time





CIR over time



Source: company data, RBI/Raiffeisen Research estimates



Disclosure

Baader Bank

- 3. RBI or one of its affiliated legal entities is a market maker or specialist or a designated sponsor or stabilisation manager or liquidity provider in financial instruments of the issuer.
- 6. RBI or one of its affiliated legal entities has entered into an agreement with the issuer on the provision of investment recommendations.

BAWAG Group:

- 3. RBI or one of its affiliated legal entities is a market maker or specialist or a designated sponsor or stabilisation manager or liquidity provider in financial instruments of the issuer.
- 4. During the previous 12 months, RBI or one of its affiliated legal entities played a major role (e.g. as lead manager or co-lead manager) in any publicly disclosed offer of financial instruments of the issuer.
- 7. The responsible analyst or a person involved in the production of the financial analysis or a natural person from Raiffeisen Research owns financial instruments of the issuer which she/he analyses.

Erste Group:

- 3. RBI or one of its affiliated legal entities is a market maker or specialist or a designated sponsor or stabilisation manager or liquidity provider in financial instruments of the issuer.
- 7. The responsible analyst or a person involved in the production of the financial analysis or a natural person from Raiffeisen Research owns financial instruments of the issuer which she/he analyses.

Risk notifications and explanations

Warnings:

- Figures on performance refer to the past. Past performance is not a reliable indicator for future results and the development of a financial instrument, a financial index or a securities service. This is particularly true in cases when the financial instrument, financial index or securities service has been offered for less than 12 months. In particular, this very short comparison period is not a reliable indicator for future results.
- Performance of a financial instrument, a financial index or a securities service is reduced by commissions, fees and other charges, which depend on the individual circumstances of the investor.
- The return on an investment in a financial instrument, a financial or securities service can rise or fall due to exchange rate fluctuations.
- Forecasts of future performance are based purely on estimates and assumptions. Actual future performance may deviate from the forecast. Consequently, forecasts are not a reliable indicator for future results and the development of a financial instrument, a financial index or a securities service.

This publication is a short term market comment, which is a summary of economic data and events, which are, among others, related to financial instruments and its issuers. This short term market comment is not explained in detail and does not contain a substantial analysis.

Any information and recommendations designated as such in this publication which are contributed by analysts from RBI's subsidiary banks are disseminated unaltered under RBI's responsibility.

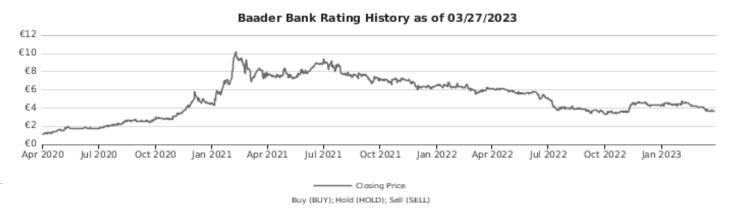
A description of the concepts and methods used in the preparation of financial analyses is available under: www.raiffeisenresearch.com/concept_and_methods.

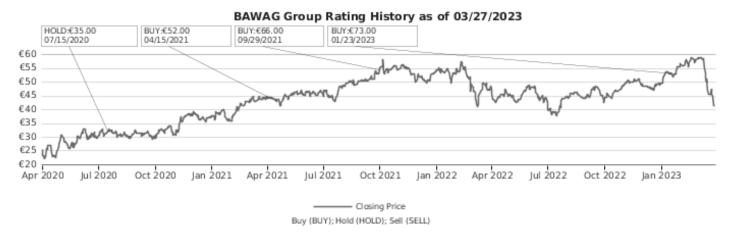


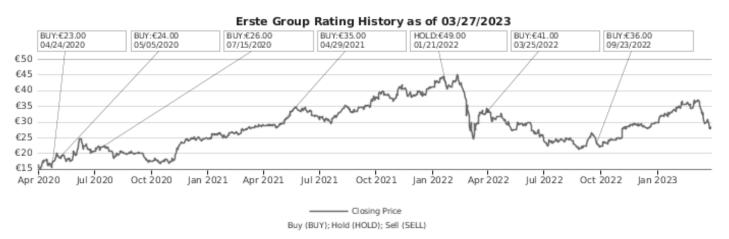
Detailed information on sensitivity analyses (procedure for checking the stability of potential assumptions made in the context of financial analyses) is available under: www.raiffeisenresearch.com/sensitivity_analysis.

Disclosure of circumstances and interests which may jeopardise the objectivity of RBI: www.raiffeisenresearch.com/ disclosuresobjectivity.

Detailed information on recommendations concerning financial instruments or issuers disseminated during a period of 12 month prior to this publication (acc. to Art. 4 (1) i) Commission Delegated Regulation (EU) 2016/958 of 9.3.2016) is available under: https://raiffeisenresearch.com/web/rbi-research-portal/recommendation_history.









History of long term recommendations			
Symbol	Date	Recommendation	Company
BLMG.DE	29.03.2023	Buy	Baader Bank
BLMG.DE	19.10.2022	Hold	Baader Bank
BLMG.DE	28.09.2022	Buy	Baader Bank

The distribution of all recommendations relating to the 12 months prior to the publications date (column A), as well as the distribution of recommendations in the context of which services of investment firms set out in Sections A (investment services and activities) and B (ancillary services) of Annex I of Directive 2014/65/EU of the European Parliament and of the Council ("special services") have been provided in the past 12 months (column B).

	Column A	Column B
Investment recommendation	Basis: All recommendations for all financial instruments (last 12 months)	Basis: Recommendations for financial instruments of all issuers, for which special services were rendered in the last 12 months
Buy recommendations	58.7%	57.3%
Hold recommendations	26.3%	24.0%
Sell recommendations	15.1%	18.7%

The distribution of all recommendations relating to the 12 months prior to the publications date (column A), as well as the distribution of recommendations in the context of which services of investment firms set out in Sections A (investment services and activities) and B (ancillary services) of Annex I of Directive 2014/65/EU of the European Parliament and of the Council ("special services") have been provided in the past 12 months (column B).

	Column A	Column B
Investment recommendation	Basis: All recommendations for all financial instruments (last 12 months)	Basis: Recommendations for financial instruments of all issuers, for which special services were rendered in the last 12 months
Buy recommendations	58.7%	57.3%
Hold recommendations	26.3%	24.0%
Sell recommendations	15.1%	18.7%

Disclaimer

Responsible for this publication: Raiffeisen Bank International AG ("RBI")

RBI is a credit institution according to §1 Banking Act (Bankwesengesetz) with the registered office Am Stadtpark 9, 1030 Vienna, Austria.

Raiffeisen RESEARCH is an organisational unit of RBI.

Supervisory authority: As a credit institution (acc. to § 1 Austrian Banking Act; Bankwesengesetz) Raiffeisen Bank International AG is subject to the supervision by the Austrian Financial Market Authority (FMA, Finanzmarktaufsicht) and the National Bank of Austria (OeNB, Oesterreichische Nationalbank). Additionally, RBI is subject to the supervision by the European Central Bank (ECB), which undertakes such supervision within the Single Supervisory Mechanism (SSM), which consists of the ECB and the national responsible authorities (Council Regulation (EU) No 1024/2013 - SSM Regulation). Unless set out herein explicitly otherwise, references to legal norms refer to norms enacted by the Republic of Austria.

This document is for information purposes and may not be reproduced or distributed to other persons without RBI's permission. This document constitutes neither a solicitation of an offer nor a prospectus in the sense of the Austrian Capital Market Act (Kapitalmarktgesetz) or the Austrian Stock Exchange Act (Börsegesetz) or any other comparable foreign law. An investment decision in respect of a financial instrument, a financial product or an investment (all hereinafter "product") must be made on the basis of an approved, published prospectus or the complete documentation for such a product in question, and not on the basis of this document.



This document does not constitute a personal recommendation to buy or sell financial instruments in the sense of the Austrian Securities Supervision Act (Wertpapieraufsichtsgesetz). Neither this document nor any of its components shall form the basis for any kind of contract or commitment whatsoever. This document is not a substitute for the necessary advice on the purchase or sale of a financial instrument, a financial product or advice on an investment. In respect of the sale or purchase of one of the above mentioned products, your banking advisor can provide individualised advice suitable for investments and financial products.

This analysis is fundamentally based on generally available information and not on confidential information which the party preparing the analysis has obtained exclusively on the basis of his/her client relationship to a person.

Unless otherwise expressly stated in this publication, RBI deems all of the information to be reliable, but does not make any assurances regarding its accuracy and completeness.

In emerging markets, there may be higher settlement and custody risk as compared to markets with established infrastructure. The liquidity of stocks/financial instruments may be influenced, amongst others, by the number of market makers. Both of these circumstances can result in elevated risk in relation to the safety of investments made in consideration of the information contained in this document.

The information in this publication is current as per the latter's creation date. It may be outdated by future developments, without the publication being changed.

Unless otherwise expressly stated (www.raiffeisenresearch.com/special_compensation), the analysts employed by RBI are not compensated for specific investment banking transactions. Compensation of the author or authors of this report is based (amongst other things) on the overall profitability of RBI, which includes, inter alia, earnings from investment banking and other transactions of RBI. In general, RBI forbids its analysts and persons reporting to the analysts from acquiring securities or other financial instruments of any enterprise which is covered by the analysts, unless such acquisition is authorised in advance by RBI's Compliance Department.

RBI has put in place the following organisational and administrative agreements, including information barriers, to impede or prevent conflicts of interest in relation to recommendations: RBI has designated fundamentally binding confidentiality zones. These are typically units within credit institutions, which are isolated from other units by organisational measures governing the exchange of information, because compliance-relevant information is continuously or temporarily handled in these zones. Compliancerelevant information may fundamentally not leave a confidentiality zone and is to be treated as strictly confidential in internal business operations, including interaction with other units. This does not apply to the transfer of information necessary for usual business operations. Such transfer of information is limited, however, to what is absolutely necessary (need-to-know principle). The exchange of compliance-relevant information between two confidentiality zones may only occur with the involvement of the Compliance Officer.

SPECIAL REGULATIONS FOR THE UNITED KINGDOM OF GREAT BRITAIN AND NORTHERN IRELAND (UK): This document does not constitute either a public offer in the meaning of the Austrian Capital Market Act (Kapitalmarktgesetz; hereinafter "KMG") nor a prospectus in the meaning of the KMG or of the Austrian Stock Exchange Act (Börsegesetz). Furthermore, this document does not intend to recommend the purchase or the sale of securities or investments in the meaning of the Austrian Supervision of Securities Act (Wertpapieraufsichtsgesetz). This document shall not replace the necessary advice concerning the purchase or the sale of securities or investments. For any advice concerning the purchase or the sale of securities of investments kindly contact your RAIFFEISENBANK. This publication has been either approved or issued by RBI in order to promote its investment business. Raiffeisen Bank International AG ("RBI"), London Branch is authorised by the Austrian Financial Market Authority and subject to limited regulation by the Financial Conduct Authority ("FCA"). Details about the extent of its regulation by the FCA are available on request. This publication is not intended for investors who are Retail Customers within the meaning of the FCA rules and shall therefore not be distributed to them. Neither the information nor the opinions expressed herein constitute or are to be construed as an offer or solicitation of an offer to buy (or sell) investments. RBI may have affected an Own Account Transaction within the meaning of FCA rules in any investment mentioned herein or related investments and/or may have a position or holding in such investments as a result. RBI may have been, or might be, acting as a manager or co-manager of a public offering of any securities mentioned in this report or in any related security.



SPECIFIC RESTRICTIONS FOR THE UNITED STATES OF AMERICA AND CANADA: This document may not be transmitted to, or distributed within, the United States of America or Canada or their respective territories or possessions, nor may it be distributed to any U.S. person or any person resident in Canada, unless it is provided directly through RB International Markets (USA) LLC ("RBIM"), a U.S. registered broker-dealer, and subject to the terms set forth below.

SPECIFIC INFORMATION FOR THE UNITED STATES OF AMERICA AND CANADA: This research document is intended only for institutional investors and is not subject to all of the independence and disclosure standards that may be applicable to research documents prepared for retail investors. This report was provided to you by RB International Markets (USA) LLC (RBIM), a U.S. registered broker-dealer, but was prepared by our non-U.S. affiliate Raiffeisen Bank International AG (RBI). Any order for the purchase or sale of securities covered by this report must be placed with RBIM. You can reach RBIM at 1177, Avenue of the Americas, 5th Floor, New York, NY 10036, phone +1 212-600-2588. This document was prepared outside the United States by one or more analysts who may not have been subject to rules regarding the preparation of reports and the independence of research analysts comparable to those in effect in the United States. The analyst or analysts who prepared this research (i) are not registered or qualified as research analysts with the Financial Industry Regulatory Authority ("FINRA") in the United States, and (ii) are not allowed to be associated persons of RBIM and are therefore not subject to FINRA regulations, including regulations related to the conduct or independence of research analysts.

The opinions, estimates and projections contained in this report are those of RBI only as of the date of this report and are subject to change without notice. The information contained in this report has been compiled from sources believed to be reliable by RBI, but no representation or warranty, express or implied, is made by RBI or its affiliated companies or any other person as to the report's accuracy, completeness or correctness. Securities which are not registered in the United States may not be offered or sold, directly or indirectly, within the United States or to U.S. persons (within the meaning of Regulation S under the Securities Act of 1933 ["the Securities Act"]), except pursuant to an exemption under the Securities Act. This report does not constitute an offer with respect to the purchase or sale of any security within the meaning of Section 5 of the Securities Act and neither shall this report nor anything contained herein form the basis of, or be relied upon in connection with, any contract or commitment whatsoever. This report provides general information only. In Canada it may only be distributed to persons who are resident in Canada and who, by virtue of their exemption from the prospectus requirements of the applicable provincial or territorial securities laws, are entitled to conduct trades in the securities described herein.

EU REGULATION NO 833/2014 CONCERNING RESTRICTIVE MEASURES IN VIEW OF RUSSIA'S ACTIONS DESTABILISING THE SITUATION IN UKRAINE

Please note that research is done and recommendations are given only in respect of financial instruments which are not affected by the sanctions under EU regulation no 833/2014 concerning restrictive measures in view of Russia's actions destabilising the situation in Ukraine, as amended from time to time, i.e. financial instruments which have been issued before 1 August 2014.

We wish to call to your attention that the acquisition of financial instruments with a term exceeding 30 days issued after 31 July 2014 is prohibited under EU regulation no 833/2014 concerning restrictive measures in view of Russia's actions destabilising the situation in Ukraine, as amended from time to time. No opinion is given with respect to such prohibited financial instruments.

INFORMATION REGARDING THE PRINCIPALITY OF LIECHTENSTEIN: COMMISSION DIRECTIVE 2003/125/EC of 22 December 2003 implementing Directive 2003/6/EC of the European Parliament and of the Council as regards the fair presentation of investment recommendations and the disclosure of conflicts of interest has been incorporated into national law in the Principality of Liechtenstein by the Finanzanalyse-Marktmissbrauchs-Verordnung

If any term of this Disclaimer is found to be illegal, invalid or unenforceable under any applicable law, such term shall, insofar as it is severable from the remaining terms, be deemed omitted from this Disclaimer. It shall in no way affect the legality, validity or enforceability of the remaining terms.

A A D O NI A I D E D



OLEC CALBUID

AARON ALDER	BENEDIKI-LUKA ANTIC	OLEG GALBUR
aaron.alber@rbinternational.com	benedikt-luka.antic@rbinternational.com	oleg.galbur@rbinternational.com
CHRISTIAN HINTERWALLNER	JAKUB KRAWCZYK	SEBASTIAN MATHE
☐ christian.hinterwallner@rbinternational.com	jakub.krawczyk@rbinternational.com	sebastian.mathe@rbinternational.com
HELGE RECHBERGER	MARKUS REMIS	ANDREAS SCHILLER
		⊕ Austria
helge.rechberger@rbinternational.com	markus.remis@rbinternational.com	andreas.schiller@rbinternational.com
TERESA SCHINWALD	MANUEL SCHLEIFER	JOVAN SIKIMIC
teresa.schinwald@rbinternational.com	manuel.schleifer@rbinternational.com	jovan.sikimic@rbinternational.com
OLIVER SIMKOVIC	ROK STIBRIC	ANA TURUDIC
oliver.simkovic@rbinternational.com	rok.stibric@rbinternational.com	ana.turudic@rba.hr
ADRIAN-COSMIN PATRUTI	DANIELA POPOV	
adrian-cosmin.patruti@raiffeisen.ro		

DENIEDIKT I LIKA ANTIC

Imprint

Information requirements pursuant to the Austrian E-Commerce Act

Raiffeisen Bank International AGRegistered Office: Am Stadtpark 9, 1030 ViennaPostal address: 1010 Vienna, Postfach 50Phone: +43-1-71707-1846Fax: +43-1-71707-1848

Company Register Number: FN 122119m at the Commercial Court of ViennaVAT Identification Number: UID ATU 57531200Austrian Data Processing Register: Data processing register number (DVR): 4002771S.W.I.F.T.-Code: RZBA AT WW

Supervisory Authorities: As a credit institution (acc. to § 1 Austrian Banking Act; Bankwesengesetz) Raiffeisen Bank International AG is subject to the supervision by the Austrian Financial Market Authority (FMA, Finanzmarktaufsicht) and the National Bank of Austria (OeNB, Oesterreichische Nationalbank). Additionally, RBI is subject to the supervision by the European Central Bank (ECB), which undertakes such supervision within the Single Supervisory Mechanism (SSM), which consists of the ECB and the national responsible authorities (Council Regulation (EU) No 1024/2013 - SSM Regulation). Unless set out herein explicitly otherwise, references to legal norms refer to norms enacted by the Republic of Austria.

Membership: Austrian Federal Economic Chamber, Federal Bank and Insurance Sector, Raiffeisen Association.

Statement pursuant to the Austrian Media Act

Publisher and editorial office of this publication Raiffeisen Bank International AGAm Stadtpark 9, A-1030 Vienna Media Owner of this publication Raiffeisen RESEARCH – Verein zur Verbreitung von volkswirtschaftlichen Analysen und Finanzmarktanalysen Stadtpark 9, A-1030 Vienna Executive Committee of Raiffeisen RESEARCH – Verein zur Verbreitung von volkswirtschaftlichen Analysen und Finanzmarktanalysen: Mag. Gunter Deuber (Chairman), Mag. Helge Rechberger (Vice-Chairman) Raiffeisen RESEARCH – Verein zur Verbreitung von volkswirtschaftlichen Analysen und Finanzmarktanalysen is constituted as state-registered society. Purpose and activity are (inter alia), the distribution of analysis, data, forecasts and reports and similar publications related to the Austrian and international economy as well as financial markets. Basic tendency of the content of this publication

- Presentation of activities of Raiffeisen Bank International AG and its subsidiaries in the area of conducting analysis related to the Austrian and international economy as well as the financial markets.
- Publishing of analysis according to various methods of analyses covering economics, interest rates and currencies, government and corporate bonds, equities as well as commodities with a regional focus on the euro area and Central and Eastern Europe under consideration of the global markets.

Producer of this publication Raiffeisen Bank International AGAm Stadtpark 9, A-1030 Vienna

Creation time of this publication: 29/03/2023 9:52 A.M. (CEST);

First Dissemination of this publication: 29/03/2023 9:52 A.M. (CEST)

